

# Pupil Workbook Level 6 Week 18


Name:

Level 6 Week 18 Lesson 1

#### Focus: adding -ing to CVC and CCVC words

#### **1**. Write the common exception words.

Which is the tricky part of the word? Why is that part tricky? Colour the tricky part in a different colour. Write the word two more times.



# 2. Spell the missing words.

	She was always 		I am Ben's head.
skip		pat	

# 3. Answer the questions.

Read these silly questions and answer them by circling 'yes' or 'no'.				
Is a goat good at hopping?	yes	no		
Do you like napping?	yes	no		
Is hugging nice?	yes	no		





-ing

Level 6 Week 18 Lesson 2

#### Focus: adding -ing and -ed to CVC and CCVC words

#### 1. Read and match.

Read the clues and draw a line to match the clue to the correct picture.

#### Clue 1

I am good at running. I like winning races and having fun.

Who am I?

#### Clue 2

You might see me hopping in a field or I might be napping in my burrow. I have big ears and a fluffy tail.

What am I?

#### Clue 3

I tripped over and dropped my ice cream.

Who am I?

#### Clue 4

I like humming along as I listen to music. I also like tapping my feet to the beat.

Who am I?

wink

















Level 6 Week 18 Lesson 3

#### Focus: adding -ing and -ed to words CVC and CCVC



#### **1**. Read the story.

Highlight all of the words that contain the -ing and -ed suffixes.

# -ing -ed

It was sports day and all of the children were very excited. There were lots of races planned. First up was the hopping race. The teacher shouted and they were off! Sam did her best hopping and got to the finish line first.

"You were like a bunny," laughed Kit as he hugged Sam. "I'm not surprised you were the winner!"

The skipping race was next. It was all going well until Gabi tripped on the rope and slipped over. Kit helped her up and they jogged to the end.

After that was the relay race. The children had to be in teams of three. Kit passed the baton to Sam but she dropped it. Sam grabbed it and kept going. She passed the baton to Gabi, who ran as fast as she could until she was over the finish line. "Hooray!" they shouted, hugging each other as the teachers gave out the medals.

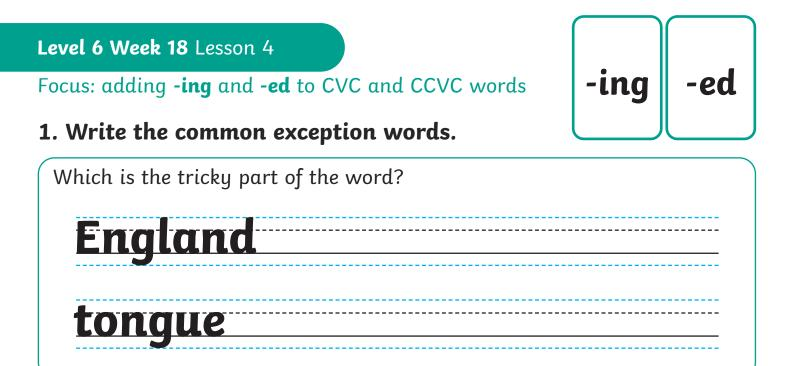
"After all that hopping, skipping and tripping, I think you will all be napping this afternoon!" laughed Dad as he took them home.

# 2. Add the suffixes.

Complete the table by adding the suffixes.

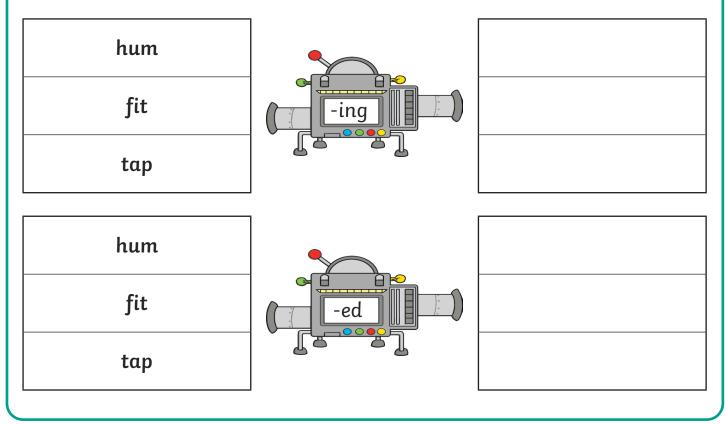
Root Word	+ the suffix -ing	+ the suffix -ed
hop		
skip		
hug		





### 2. Add the suffixes to the root word.

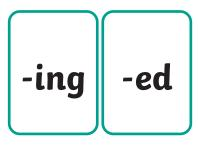
Add the -ing and the -ed suffixes to the root words and write the words in the box.








#### Focus: adding -ing and -ed to CVC and CCVC



#### **1**. Write the sentence your teacher says.

Think carefully about which graphemes to use to spell the words and how to add the suffixes.







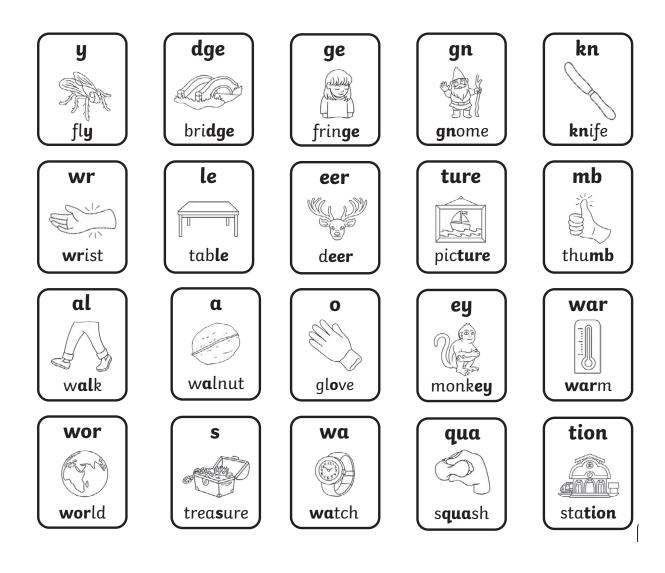
Level 6 Week 18 Additional Activities

Focus: adding -ing and -ed to CVC and CCVC words

# -ing -ed

#### 1. Write your own silly sentence.

Use CVC and CCVC words containing the -ing and -ed suffixes.







Focus: adding -ing and -ed to CVC and CCVC words



# 2. Practise spelling the focus words.

Look and Say	Look, Say and Write	Cover and Write	Check
patting			
humming			
dropping			
shopping			
jogged			
fitted			
clapped			
stopped			
England			
tongue			

